# MARKETING MEDIA TOOLKIT

RESOURCES FOR SUPPORTING SCHOOL BUS RIDERSHIP

	•	
C02		
	A	

INTRODUCTION	2
MEDIA	2
Posters	2
Fliers	3
Animated Infographics	
Tip Sheets	4
Social Media Graphics	4
Brochures	
Print Ads	6
Drop-in Articles	
SUPPORTING GRAPHICS	7



1840 Western Avenue Albany, New York 12203 Toll Free: 800.989.6278 Tel: 518.452.3611

# INTRODUCTION

Through a cooperative agreement with the National Highway Traffic Safety Administration, the American School Bus Council has developed free resources to help spread the word about school bus ridership. This material is available online for anyone to use and is free of copyright restrictions. We encourage parents, school administrators, communities, industry stakeholders, media, and legislators to use it to spread the word about school bus ridership.

- All material is available at schoolbusfacts.com.
- To download the entire toolkit, visit schoolbusfacts.com/resources.
- To download individual resources that promote the benefits of school bus ridership, visit schoolbusfacts.com/benefits.
- To download individual resources that promote ways to help keep children safer, visit schoolbusfacts.com/safety.
- To download individual resources that promote ways to help support school bus ridership, visit schoolbusfacts.com/support.
- Downloads for material contained in this toolkit can also be accessed by clicking on the title or icon of the individual product.

# **MEDIA**

#### **POSTERS**


The True Cost Of Cutting School Bus Service illustrates financial, safety, carbon footprint, and convenience benefits that the school bus offers communities. This poster is intended to let all community members know what a cut in school bus service would really cost.

Imagine A Day Without The School Bus also illustrates financial, safety, carbon footprint, and convenience benefits that the school bus offers by imagining the repercussions that would become reality if the school bus were to disappear for a day. This poster indicates how all community members could be negatively affected without the school bus.

School Bus Funding identifies the contributing factors that influence the school bus landscape within a community. It includes information about funding sources, making improvements, responding to budget cuts, and garnering support.

School Bus Milestones is a timeline of key reach and development milestones of the school bus. It illustrates the school bus' positive impact on communities, growth momentum and safety development features.









#### **FLIERS**

Fact: The School Bus Is The Safest Way To Travel To And From School illustrates statistical data from trusted sources on just how much safer the school bus is than other forms of transportation.

Fact: The School Bus Is Designed To Be Safer Than Other Vehicles provides information on exactly why the school bus is safer than other forms of transportation.

Fact: School Buses Keep Over 17 Million Cars Off Roads Each Year details the amount of traffic and pollution that school buses save communities. Additional information indicates other convenience and savings benefits to families.

Fact: Motorists Who Are Careless Around The School Bus Put Children In Danger is intended to build awareness of the risk factors involved with sharing the road with the school bus, educate motorists about how to drive safely around the school bus, and reduce social tolerance of unsafe driving behavior.

Fact: It's Important To Keep Children Safe Around The School Bus targets parents, caregivers, and educators and is intended to build awareness of the risk factors in the area surrounding the school bus, educate about safety practices and support caregivers in educating children about ways to stay safe around the school bus.











Five 508-compliant, print-ready, 8.5 x 11 inch, single-sided fliers.

#### **ANIMATED INFOGRAPHICS**

Information from some of the posters and fliers has been recreated in animated form.

- Imagine A Day Without The School Bus (35 seconds)
- Fact: The School Bus Is The Safest Way To Travel To And From School (54 seconds)
- Fact: The School Bus Is Designed To Be Safer Than Other Vehicles (58 seconds)
- Fact: School Buses Keep Over 17 Million Cars Off Roads Each Year (41 seconds)
- Fact: Everyone Can Help Keep Children Safe Around The School Bus (1 minute, 52 seconds)
- Supporting the School Bus In Your Community (58 seconds)













#### **TIP SHEETS**

How The School Bus Benefits Communities details how school bus ridership benefits all community members, not just the families of school-age children.

Safety Features Of The School Bus details why the school bus is safer than other methods of transportation for getting children to and from school.

*Keeping Children Safe In And Around The School Bus* provides language and methods for talking to children about school bus safety.

**Promoting School Bus Ridership Through Facebook** is intended to get the word out about the safety benefits of the school bus, direct traffic to <a href="schoolbusfacts.com">schoolbusfacts.com</a>, educate the community on safety practices around the school bus and encourage support for the school bus, through Facebook marketing. Note: Many of the suggestions can be adapted for Twitter.

*How Everyone Can Support The School Bus* defines the actions that can be taken to help support school bus ridership.



Five 508-compliant, print-ready, 8.5 x 11 inch, single-sided tip sheets.

#### **SOCIAL MEDIA GRAPHICS**

*Safety Benefits Facebook Post* can communicate the benefits of school bus ridership to a large audience with a simple like or share, while generating traffic to <u>schoolbusfacts.com</u>.

*Brake For The School Bus* is a social media post image intended to reduce social tolerance of unsafe driving practices and generate traffic to <u>schoolbusfacts.com</u>.

Support School Bus Facebook Cover Graphic can promote the importance of supporting school bus ridership with anyone who visits your page, and drive traffic to <a href="schoolbusfacts.com">schoolbusfacts.com</a>.



Two 1200 x 1200 pixel Facebook graphic posts and one 828 x 315 pixel Facebook cover graphic.


#### **BROCHURES**

Steps You Can Take To Make Riding The School Bus Even Safer For Your Child is a tri-fold brochure that targets parents. It is intended to identify risks and provide safety practices that can help keep children safe while riding the school bus.


The Importance Of Supporting School Bus Ridership In Your Community informs parents and educators on ways they can help generate community support for school bus ridership.


Spreading The Word About School Bus Ridership: Resources Communities Can Use informs communities on ways to support outreach and marketing efforts for school bus initiatives.













#### **PRINT ADS**

Spread The Word About School Bus Ridership is a group of three similar ads (small, medium and large) intended to generate awareness of media resources that can be used to support the school bus and promote use of the media toolkit.







Three 508-compliant, print-ready, ads:

small (4.1667 x 3.4722 inch or 250 x 350 ratio), medium (5.5 x 8.5 inch), and large (8.5 x 11 inch).

#### **DROP-IN ARTICLES**

What Every Parent Should Know About School Bus Safety is intended to educate caregivers on the safety, convenience and cost benefits of school bus ridership. It encourages parents to send their children to school on the school bus, and to support school bus ridership in their community. Suggested resources from the media toolkit can provide the author with supporting graphics.

How The School Bus Benefits The Entire Community indicates how communities could be impacted without the school bus, and provides rationales for support. It encourages readers to support school bus ridership in their community. Suggested resources from the media toolkit can provide the author with supporting graphics.

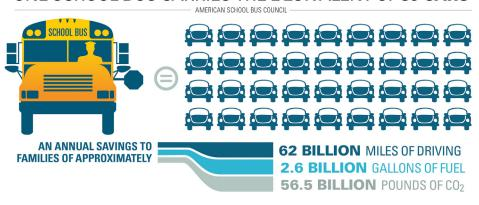
Keeping Children Safe Around The School Bus is intended to build awareness of danger zone risks, educate about safety practices, decrease social tolerance of unsafe driving practices, and encourage behavior modification among communities.

How Communities Can Support School Bus Ridership informs parents and communities on contributing factors that influence the landscape of the school bus within a district and provides ways that everyone can support the school bus in their area.

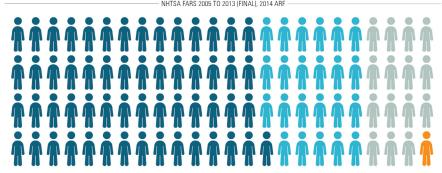
# SUPPORTING GRAPHICS

Key pieces of graphic information can allow marketers to use elements from the products in other ways. All graphics are print-ready and available in PDF and jpg formats. Supporting graphics are available by visiting **schoolbusfacts.com/resources** and downloading the complete marketing toolkit.

### ONE SCHOOL BUS CARRIES THE EQUIVALENT OF 36 CARS



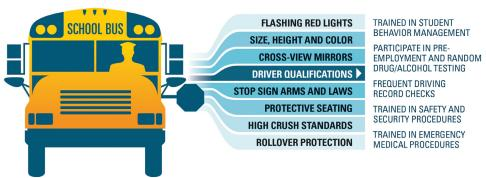
# **YOUTH FATALITIES** DURING SCHOOL TRAVEL HOURS



TEEN DRIVER: 57% ADULT DRIVER: 23% OTHER TRAVEL: 19% SCHOOL BUS: <1%

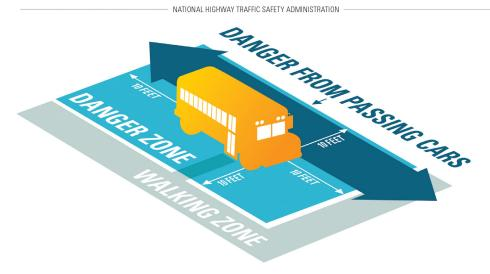
#### FEDERAL AND STATE **SAFETY REQUIREMENTS**

NATIONAL HIGHWAY TRAFFIC SAFETY ADMINISTRATION



# LOADING ZONE **SAFETY PROCEDURES**

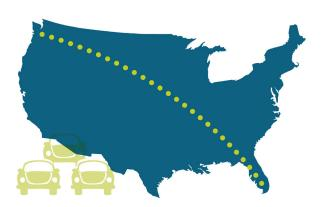
NATIONAL HIGHWAY TRAFFIC SAFETY ADMINISTRATION



## DANGER ZONE SAFE DRIVING PROCEDURES

NATIONAL CONGRESS ON SCHOOL TRANSPORTATION





SCHOOL BUS RIDERSHIP SAVES OVER 17 MILLION CARS FROM JOINING THE DAILY COMMUTE— MORE CARS THAN WOULD SPAN THE DISTANCE FROM MIAMI TO SEATTLE.



SCHOOL BUS RIDERSHIP SAVES OVER 20 MILLION TONS OF CO<sub>2</sub> EMISSIONS—MORE THAN A 747 WOULD EMIT DURING A CENTURY-LONG FLIGHT.





# My choice... their ride.

